



Tall Wall + Edging Kerbs

decorative wet cast + hydraulically pressed moulded edging kerb units



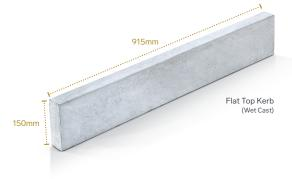








PROFILES











SPECIFICATION REFERENCE: NBS PLUS: Q10 KERBS/EDGINGS/CHANNELS/PAVING ACCESSORIES -150 hEN: 1340:2003

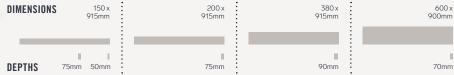






Tall Wall + Edging Kerbs

decorative wet cast + hydraulically pressed moulded edging kerb units



STOCK INFORMATION

Standard Product Length	Height (mm)	Depth (mm)	Length (mm)	Height (in)	Depth (in)	Length (in)	In Stock	Colours Available	Lm. per pack	Units per Lm.	Units per pack	Unit weight (kg)	per pack (t)	Packs per 8 wheeler	Packs per unit lorry
Flat Top Kerbs															
915mm	150	50	915	6	2	36	Yes	Grey	54.9	1.1	60	17	1.008	18	26
	150	75	915	6	3	36		Grey	30.5	1.1	42	24	1.024	21	30
	200	75	915	8	3	36		Grey	38.4	1.1	42	32	1.344	13	19
Round Top Kerbs															
915mm	150	50	915	6	2	36	МТО	Grey	54.9	1.1	60	17	1.008	18	26
	150	75	915	6	3	36		Grey	30.5	1.1	42	24	1.024	21	30
Tall Wall Kerbs															
915mm	600	70	900	23.6	2.7	36	Yes	Grey (Pressed)	13.5	1.1	15	90	1.320	14	20
	380	90	915	15	3.6	36		Grey (Wet Cast)	11	1.1	12	66	0.792	20	30

MTO: Made To Order (minimum order quantities apply).

MANUFACTURING

Manufactured from locally based quarried aggregates. Wet cast: Flat Top / Round Top / 380mm Tall Wall Kerbs. Hydraulically Pressed: 600mm Tall Wall Kerbs PLANT OF MANUFACTURE: Made at our Carryduff production plant.

CERTIFICATION

ISO 9001 Quality Management. ISO 14001 Environmental Management.

ISO 45001 Occupational Health and Safety Management. **CE Marking** Download our Declaration of Performance (DOP)

data at: www.ag.uk.com/resources



